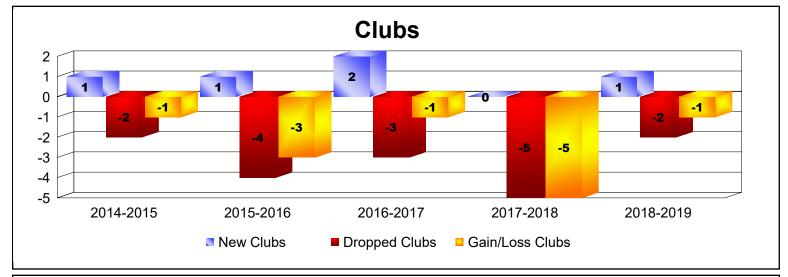
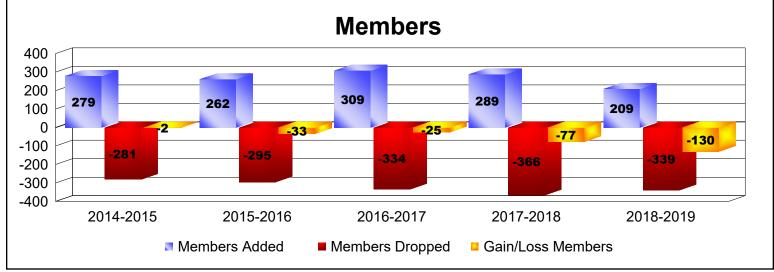
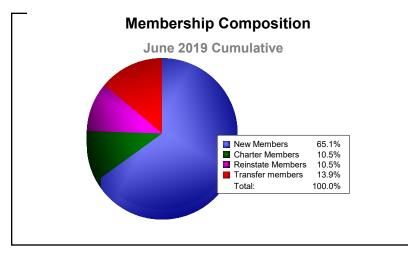
District 35 L

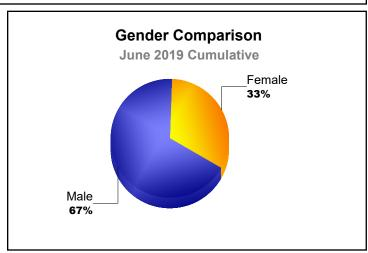
As of June 2019 Cumulative

Year	New Clubs	Dropped Clubs	Gain/ Loss Clubs	New Members	Charter Members	Reinstate Members	Transfer Members	Total Member Added	Total Members Dropped	Gain/ Loss Members
2014-2015	1	-2	-1	215	27	16	21	279	-281	-2
2015-2016	1	-4	-3	196	25	21	20	262	-295	-33
2016-2017	2	-3	-1	219	42	23	25	309	-334	-25
2017-2018	0	-5	-5	220	9	21	39	289	-366	-77
2018-2019	1	-2	-1	136	22	22	29	209	-339	-130
Average	1	-3	-2	197	25	21	27	270	-323	-53









MBR0065 Page 1 of 1 10/23/2019 1:29:20PM